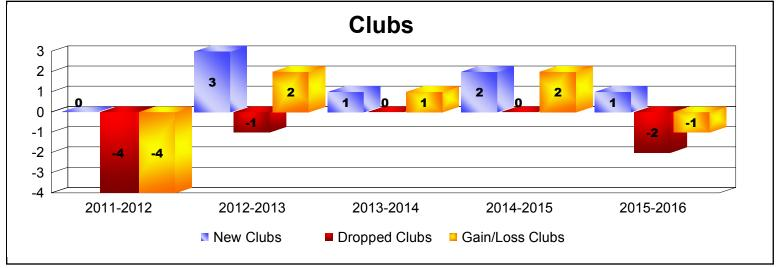
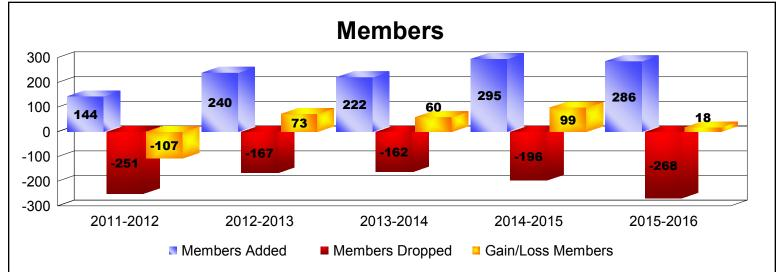
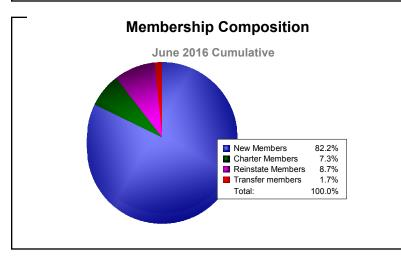
District LD 7

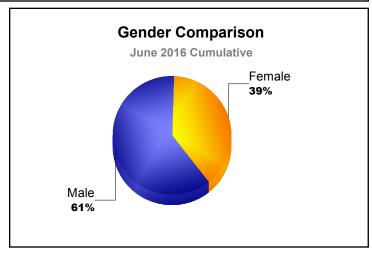
As of June 2016 Cumulative

Year	New Clubs	Dropped Clubs	Gain/ Loss Clubs	New Members	Charter Members	Reinstate Members	Transfer Members	Total Member Added	Total Members Dropped	Gain/ Loss Members
2011-2012	0	-4	-4	138	0	1	5	144	-251	-107
2012-2013	3	-1	2	165	70	3	2	240	-167	73
2013-2014	1	0	1	194	27	0	1	222	-162	60
2014-2015	2	0	2	229	49	17	0	295	-196	99
2015-2016	1	-2	-1	235	21	25	5	286	-268	18
Average	1	-1	0	192	33	9	3	237	-209	29









MBR0065 Page 1 of 1 9/15/2016 10:42:10AM